

# Ruijie RG-S5310-E Series Switches Datasheet V1.0







Figure 1 RG-S5310-24GT4XS-E



Figure 2 RG-S5310-24GT4XS-P-E



Figure 3 RG-S5310-48GT4XS-E



Figure 4 RG-S5310-48GT4XS-P-E



Figure 4 RG-S5310-48GT4XS-P-E



Figure 6 RG-S5310-48SFP4XS-E

## **Product Overview**

The RG-S5310-E series are next-generation gigabit Ethernet switches launched by Ruijie according to its design philosophy of security, high efficiency, energy saving, and independent innovation. This series can provide full gigabit access and flexibly extensible 10G uplink data exchanges. With a new hardware architecture and Ruijie's latest RGOS12.X modular OS, the RG-S5310-E series are capable of providing more resource entries, faster hardware processing, and better user experience.

### **Product Features**

#### Sound Security Protection Policies

Address Resolution Protocol (ARP) viruses or attacks are a type of common and influential network attack. The RG-S5310-E series switches support ARP spoofing prevention in multiple modes. Regardless of whether clients automatically obtain addresses from the DHCP server or use static IP addresses, the RG-S5310-E series switches record clients' authentic IP+MAC addresses and compare addresses in ARP packets with recorded IP+MAC addresses when switch ports receive the ARP packets from hosts. The switches forward only ARP packets whose addresses match the recorded IP+MAC addresses and discard fake ARP packets. In this way, ARP spoofing is shielded outside the network and network users are protected from ARP virus attacks.

The RG-S5310-E series switches are capable of actively defending against various Distributed Denial of Service (DDoS) attacks on networks. Computers may be infected with viruses due to network openness or attackers may launch attacks on network devices and servers for various purposes, resulting in network unavailability. The common ARP flooding attacks can lead to the failure of the gateway to respond to requests. ICMP flooding attacks can paralyze network devices due to high CPU load. DHCP request flooding attacks deplete addresses of the DHCP server, and users cannot obtain IP addresses for network access.

The RG-S5310-E series switches provide an industry-leading hardware CPU protection mechanism: CPU Protect Policy (CPP). It classifies data traffic sent to the CPU, processes the traffic by queue priority, and limits the bandwidth rate as required. This protection mechanism fully protects the CPU against illegitimate traffic occupancy, malicious attacks, and resource consumption, thereby ensuring the CPU security and protecting the switches.

The RG-S5310-E series switches adopt the innovative Network Foundation Protection Policy (NFPP) technology to limit the rate of ARP packets, ICMP requests, DHCP requests, and other packets sent to networks. The switches discard packets whose rate exceeds the threshold, identify attack behaviors, and isolate users launching attacks. In this way, the basic networks are protected from network attacks, and therefore the network stability is guaranteed.

DHCP snooping enables the RG-S5310-E series switches to receive DHCP responses only from trusted ports and prevent spoofing from unauthorized DHCP servers. With DHCP snooping, the switches dynamically monitor ARP packets, check users' IP addresses, and discard illegitimate packets that do not match bound entries, thereby effectively preventing ARP spoofing and source IP address spoofing.



#### Virtual Switching Unit

The RG-S5310-E series switches support the Virtual Switching Unit (VSU), in which multiple physical devices are connected and virtualized into one logical device. The devices use the same IP address, Telnet process, and command line interface (CLI) for management and support automatic version check and automatic configuration. Users need to manage only this logical device to enjoy the work efficiency and use experience brought by multiple devices.

**Simplified management:** Administrators can manage multiple switches in a unified manner, with no need to connect to each switch for configuration and management.

Simplified network topology: A VSU serves as a switch on a network and connects to peripheral devices through aggregate links. Therefore, no layer-2 loop exists and the Multiple Spanning Tree Protocol (MSTP) does not need to be configured. Various control protocols run on the VSU. Fault recovery within milliseconds: A VSU connects to peripheral devices through aggregate links. If one device or member link in the VSU malfunctions, data and services can be switched to another member link within only 50–200 milliseconds.

**High scalability:** User devices can be added to or removed from a virtualized network in a "hot swap" manner, without affecting normal operation of other devices.

Increase in return on investment: Aggregate links used for connecting the VSU to peripheral devices not only provide redundancy links but also implement load balancing. All network devices and bandwidth resources are fully leveraged. Any 10G port can be used to build a VSU virtual network through data transmission cables. No additional cables and expansion cards are required, and the types of ports and cables are not limited. Therefore, the return on investment is best protected of the DHCP server, and users cannot obtain IP addresses for network access.

#### **High Reliability**

The Spanning Tree Protocol (STP), Rapid Spanning Tree Protocol (RSTP), and MSTP help the RG-S5310-E series switches achieve fast convergence, improve the fault tolerance capability, and ensure stable network operation and load balance of links. The switches utilize network channels appropriately to raise the utilization of redundant links.

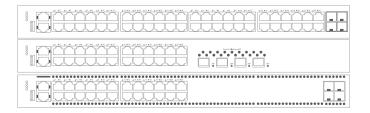
The Virtual Router Redundancy Protocol (VRRP) helps the switches effectively ensure the network stability.

With the Rapid Link Detection Protocol (RLDP), the switches can quickly detect the link connectivity and unidirectional optical fiber links. The port loop detection function helps the switches prevent network failures caused by loops resulting from unauthorized port connection to hubs.

The RG-S5310-E series switches support the Ethernet Ring Protection Switching (ERPS) technology, which is an international layer-2 link redundancy backup protocol designed for the core Ethernet. The loop block and link recovery of ERPS are implemented on the controlling device, and non-controlling devices directly report their link status to the controlling device, without processing from other non-controlling devices. Therefore, loop disruption and recovery time of ERPS is faster than that of STP. Based on the above differences, ERPS supports link recovery within milliseconds in the ideal environment.

When STP is disabled, the Rapid Link Protection Protocol (RLDP) can still provide basic link redundancy and millisecond-level fault recovery faster than STP.

With the Bidirectional Forwarding Detection (BFD), the switches are able to detect links within milliseconds, and quickly converge routing and other services through the correlation with upper-layer routing protocols, ensuring the continuity of services.



#### Software-Defined Networking (SDN)

The RG-S5310-E series support OpenFlow 1.3 as the times require, and will collaborate with Ruijie's SDN controller to easily build large-scale L2/L3 networks. The switches allow you to smoothly upgrade the whole network to an SDN network and provide access control, visualized O&M, and other SDN features. The products greatly reduce network O&M costs while significantly simplifying network management.



#### **Energy Efficiency**

In response to China's call for energy efficiency, Ruijie deeply studies noise and energy consumption issues of conventional switches and integrates multiple energy-saving design ideas into the RG-S5310-E series switches. The switches reduce loud noise produced by deployment in offices and solve excessive energy consumption resulted from the large-scale deployment of access devices.

In addition, the RG-S5310-E series adopt the next-generation hardware architecture as well as advanced energy-efficient circuit design and components, to significantly save energy and lower noise. The entire series are equipped with variable-speed axial fans to intelligently control the fan speed based on the ambient temperature, which reduces the power consumption and noise while ensuring stable operation of the devices.

In the PoE networking environment, the RG-S5310-E series provide automatic PoE mode and energy-saving PoE mode to meet needs of users.

#### **Easy Network Maintenance**

The RG-S5310-E series switches support the Simple Network Management Protocol (SNMP), Remote Network Monitoring (RMON), Syslog, Sampled Flow (sFlow), log and configuration backup using USB flash drives for routine network diagnosis and maintenance. Administrators can also use CLI, Webbased management, telnet, CPE WAN Management Protocol (CWMP(TR069) based zero configuration and other methods to manage and maintain devices conveniently.

A PoE button is available on the panel of the switches. You can press this button to check the current communication status and PoE status of all ports on the switches.

#### **VXLAN** Feature

RG-S5310-E series support the Virtual Extensible LAN (VXLAN), which will allow users to build a logical L2 network on an L3 network via software upgrade.

#### IPv4/IPv6 Dual-stack Multi-layer Switching

The hardware of the RG-S5310-E series switches supports line-rate IPv4/IPv6 dual-stack multi-layer switching, distinguishes and processes IPv4 and IPv6 protocol packets. In that case, the switches can plan networks or maintain the network status based on IPv6 network requirements, and flexibly create IPv6 network communication solutions. The RG-S5310-E series switches support a wide range of IPv4 routing protocols, including static routing, RIP, OSPFv2, IS-ISv4 and BGP4. Users can select appropriate routing protocols based on network environments to flexibly build networks. The RG-S5310-E series switches also support abundant IPv6 routing protocols, including static routing, Routing Information Protocol next generation (RIPng), OSPFv3, IS-ISv6 and BGP4+, which can be selected flexibly to either upgrade the existing network to an IPv6 network or build a new IPv6 network.





# **Technical Specifications**

Item	Description			
Model	RG-S5310-24GT4XS-E RG-S5310-24GT4XS-P-E	RG-S5310-48GT4XS-E RG-S5310-48GT4XS-P-E	RG-S5310- 24SFP4XS-E	RG-S5310- 48SFP4XS-E
Basic Features				
Fixed Ports	24 x 10/100/1000BASE-T, 4 x 1G/10G SFP+ ports (RG-S5310-24GT4XS-P-E support PoE+)	48 x 10/100/1000BASE-T, 4 x 1G/10G SFP+ ports (RG-S5310-48GT4XS-P-E support PoE+)	24 SFP ports (SFP 100/1000M ports), and 4 1G/10G SFP+ Ports	48 SFP ports (SFP 100/1000M ports), and 4 1G/10G SFP+ Ports
Power Slot	2	2	2	2
Switching Capacity	208Gbps	176Gbps	208Gbps	176Gbps
Packet Forwarding Rate	155Mpps	131Mpps	155Mpps	131Mpps
Software Features	Software Features			
802.1Q VLAN	The following are supported: 4K 802.1Q VLAN Port-based VLAN MAC-based VLAN Private VLAN Voice VLAN GVRP			
QinQ	Basic QinQ Flexible QinQ			
ACL	The following are supported: Standard IP ACLs (IP-based hardware ACLs) Extended IP ACLs (hardware ACLs based on IP addresses or TCP/UDP port IDs) MAC-based extended ACLs (hardware ACLs based on source MAC addresses, destination MAC addresses, and optional Ethernet type) Time-based ACLs Expert-level ACLs (hardware ACLs based on flexible combinations of the VLAN ID, Ethernet type, MAC address, IP address, TCP/UDP port ID, protocol type, and time) ACL 80 IPv6 ACLs Global ACLs ACL redirection			

Item	Description			
Model	RG-S5310-24GT4XS-E RG-S5310-24GT4XS-P-E	RG-S5310-48GT4XS-E RG-S5310-48GT4XS-P-E	RG-S5310- 24SFP4XS-E	RG-S5310- 48SFP4XS-E
Software Features	5			
QoS	The following are supported: Port traffic identification Port traffic rate limiting 802.1p/DSCP/ToS traffic classification Eight priority queues per port SP, WRR, SP+WFQ, SP+WRR, RED/WRED queue scheduling mechanisms			
Mirror	One-to-one mirroring, many-to-one mirroring, and one-to-many mirroring RSPAN Flow-based local and remote mirroring			
DHCP	The following are supported: DHCP server DHCP client DHCP snoop DHCP relay IPv6 DHCP snooping IPv6 DHCP client IPv6 DHCP relay			
Security Features	The following are supported: 3-tuple binding (IP address, MAC address, and port) 3-tuple binding (IPv6 address, MAC address, and port) Filtering of invalid MAC addresses Port- and MAC-based 802.1x authentication MAB authentication Portal authentication and Portal 2.0 authentication ARP-check DAI ARP packet rate limiting Gateway ARP spoofing prevention Broadcast storm suppression Hierarchical management of administrators and password protection RADIUS and TACACS+ AAA (IPv4/IPv6) for device login management SSH and SSH V2.0 BPDU guard IP source guard CPP, NFPP Port protection			

Item	Description			
Model	RG-S5310-24GT4XS-E RG-S5310-24GT4XS- P-E	RG-S5310-48GT4XS-E RG-S5310-48GT4XS-P-E	RG-S5310- 24SFP4XS-E	RG-S5310- 48SFP4XS-E
Software Features				
ERPS	G.8032 v1/v2, Sing-ring, Tango	ent-ring, Intersecting-ring, Load bala	ncing, compatible with pro	oducts of this protocol.
PoE	The following are supported: IEEE 802.3af and 802.3at power supply standards Automatic and energy saving power supply management mode Uninterrupted power supply in hot start mode Scheduled powering on /off PoE ports on the basis of time policy Port priority Note: Only RG-S5310-24GT4XS-P-E and RG-S5310-48GTXS-P-E support the PoE function.			
IP Routing	The following are supported: IPv4/IPv6 static routing RIP, RIPng, OSPFv2, OSPFv3, BGP, and ISIS Routing policy			
IPv6 Basic Protocol	IPv6 addressing, Neighbor Discovery (ND), ICMPv6, IPv6 ping, IPv6 Tracert, and IPv6 multicast			
VSU Features	The following are supported: VSU technology Local stacking and remote stacking Inter-chassis link binding in a stack Virtualization via standard service interfaces			
Zero Configuration	CPE WAN Management Proto	col (CWMP(TR069))		
Management Features		onsole), RMON(1, 2, 3, 9), SSH, Sys NTP/SNTP, FTP, TFTP, Web, and sF		_I(Telnet/Console),

Item	Description			
Model	RG-S5310-24GT4XS-E RG-S5310-24GT4XS- P-E	RG-S5310-48GT4XS-E RG-S5310-48GT4XS-P-E	RG-S5310- 24SFP4XS-E	RG-S5310- 48SFP4XS-E
Physical Features				
Dimensions (W × D × H)	442 mm × 420 mm × 43.6 mm			
Power Supply	AC input: Rated voltage range: 100 V to 240 V Maximum voltage range: 90 V to 264 V Frequency: 50/60 Hz  RG-S5310-24GT4XS-P-E and RG-S5310-48GT4XS-P-E power supplies: AC input: Rated voltage range: 200 V to 240 V Maximum voltage range: 176 V to 264 V Frequency: 50/60 Hz			
Fan	Fan speed regulating and alar	m function		
Power Consumption	Non PoE: ≤40W PoE: <810W (PoE full load)	Non PoE: ≤55W PoE: <1570W (PoE full load)	≤85W	≤108W
Temperature	Operating temperature: $0^{\circ}$ to $45^{\circ}$ Storage temperature: $-40^{\circ}$ to $70^{\circ}$			
Relative Humidity	Operating humidity: 10% to 90%RH Storage humidity: 5% to 95%RH			
Lightning Protection	10kV			

## Typical Applications

With the highlights of high security, high efficiency, intelligence, and energy saving, the RG-S5310-E series can fully meet networking requirements in the following scenarios:

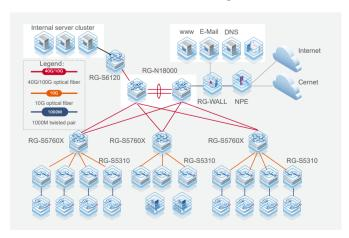
- Full gigabit access to LANs of large enterprises, institutions, and campuses, such as the LANs in government buildings, universities, and large manufacturing/energy/ metallurgy/other organizations;
- Gigabit access to business systems related to medical care, libraries, exhibition centers, and websites;



- Access to IP phones, WLAN access points, and HD cameras;
- Gigabit access to server clusters and uplink access over 10G bandwidth;
- Requirements for flexible and diversified security control policies to prevent and contain network viruses and network attacks, and to provide secure access for users.

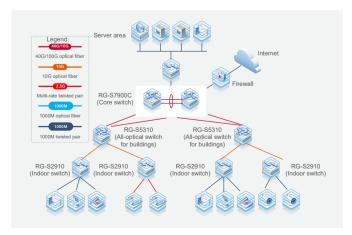
#### Scenario 1

The RG-S5310-E series serve as access switches. They network with aggregation switches deployed for buildings (RG-S5760X series/RG-S8600E series) and core switches deployed for campus networks (RG-N18000 series) to provide high-performance 1000M links to the desktop and 10G links from the aggregation layer to the core layer, so as to cope with the increasing information of access users. In SDN solutions, the RG-S5310-E series are capable of providing access control, visualized O&M, and other intelligent functions.



#### Scenario 2

The RG-S5310-E series serve as distribution switches. They network with the indoor access switches (RG-S2910 series) and core switches (RG-S7900C series) to build a cost-effective, high-performance, and high-bandwidth network. This network provides 1000M links to the desktop and 10G links from the distribution layer to the core layer, so as to cope with the increasing information of access users.





# **Ordering Information**

Model	Description
RG-S531024GT4XS-E	24 x 10/100/1000BASE-T, 4 x 1G/10G SFP+ ports, 2 modular power supply slots (at least one power module needed)
RG-S5310-24GT4XS-P-E	24-Port 10/100/1000BASE-T, and 4 1G/10G SFP+ Ports, support PoE+, max 740w for PoE, 2 modular power supply slots (at least one power module needed)
RG-S5310-48GT4XS-E	48 x 10/100/1000BASE-T, 4 x 1G/10G SFP+ ports, 2 modular power supply slots (at least one power module needed)
RG-S5310-48GT4XS-P-E	48-Port 10/100/1000BASE-T, and 4 1G/10G SFP+ Ports, support PoE+, max 1440w for PoE, 2 modular power supply slots (at least one power module needed)
RG-S5310-24SFP4XS-E	24 SFP ports (SFP 100/1000M ports), and 4 1G/10G SFP+ Ports, 2 modular power supply slots (at least one power module needed)
RG-S5310-48SFP4XS-E	48 SFP ports (SFP 100/1000M ports), and 4 1G/10G SFP+ Ports, 2 modular power supply slots (at least one power module needed)
RG-PA150IB-F	150W AC power module for RG-S5310 (non-PoE) models
RG-PD150IB-F	150W DC power module for RG-S5310 (non-PoE) models
RG-PA1000I-P-F	AC Power Module, 740W Power Budget for PoE, up to 48 PoE ports or 24 PoE+ ports (only for RG-S5310-24GT4XS-P-E, RG-S5310-48GT4XS-P-E)
RG-PA600I-P-F	AC Power Module, 370W Power Budget for PoE, up to 24 PoE ports or 12 PoE+ ports (only for RG-S5310-24GT4XS-P-E, RG-S5310-48GT4XS-P-E)
RG-PD600I-P-F	DC Power Module, -32VDC to -72VDC DC input voltage, 370W Power Budget for PoE, up to 24 PoE ports or 12 PoE+ ports (only for RG-S5310-24GT4XS-P-E, RG-S5310-48GT4XS-P-E)
Mini-GBIC-GT	1000BASE-TX, SFP Transceiver (100m).
Mini-GBIC-SX-MM850	1000BASE-SX, SFP Transceiver, MM (850nm, 550m, LC).
Mini-GBIC-LX-SM1310	1000BASE-LX, SFP Transceiver, SM (1310nm, 10km, LC).
Mini-GBIC-LH40-SM1310	1000BASE-LH, SFP Transceiver, SM (1310nm, 40km, LC).
Mini-GBIC-ZX100-SM1550	1000BASE-ZX, SFP Transceiver, SM (1550nm, 100km, LC).
XG-SFP-SR-MM850	10GBASE-SR, SFP+ Transceiver, MM (850nm, 300m, LC)
XG-SFP-LR-SM1310	10GBASE-SR, SFP+ Transceiver (1310nm, 10km, LC)
XG-SFP-ER-SM1550	10GBASE-SR, SFP+ Transceiver (1550nm, 40km, LC)

(\*) indicates future support.





Ruijie Networks Co., Ltd.

For further information, please visit our website https://www.ruijienetworks.com

All rights are reserved by Ruijie Networks Co., Ltd. Ruijie reserves the right to change, modify, transfer, or otherwise revise this publication without notice, and the most current version of the publication shall be applicable.